Moray Contact Details: William Clark, e-mail: william.clark@moray.gov.uk, tel. 07854685633

### TABLE OF CONTENTS

KPO1(a) - Time to issue a building warrant or amendment to warrant from receipt of application

KPO1(b) - Time to issue a first report

KPO1(c) - Time to issue a building or amendment from receipt of satisfactory information

KPO2 - Compliance during construction

KPO5 - Financial governance

KPO3, 4, 6, 7 - Customer Charter, Customer Survey, eBuilding Standards, Annual Performance Report

Totals of BWs, CCs, Certificates and Notices

Summary of KPOs (publish)

**Targets** 

	KPO1(A) - TIME TAKEN TO ISSUE A BUILDING WARRANT OR AMENDMENT TO WARRANT							
	CATEGORY (by building type and value of work)	Total number of BWs and amendments issued		Total number of working days for total number of BWs and amendments issued	Average time per BW (Working Days)			
	0 - £10,000	79	0	4993	63.20			
	£10,001 - £50,000	40	0	6066	151.65			
DOMESTIC	£50,001 - £250,000	25	0	3149	125.96			
	£250,001 - £1,000,000	10	0	1970	197.00			
	£1,000,001 and above	2	0	546	273.00			
	0 - £10,000	16	0	618	38.63			
	£10,001 - £50,000	7	0	512	73.14			
NON-DOMESTIC	£50,001 - £250,000	8	0	1103	137.88			
	£250,001 - £1,000,000	7	0	1464	209.14			
	£1,000,001 and above	1	0	120	120.00			
Sub total	DOMESTIC - ALL	156	0	16724	107.21			
Sub total	NON-DOMESTIC - ALL	39	0	3817	97.87			
	<u></u>							
ALL CATEGORIES	Total	195	0	20541	105.34			
Comments	The average time in days to iss building warrants and amendm							
Value han la Oak (atal	0 640 000	05	0	F611	F0.06			
Value bands Sub total	0 - £10,000 £10,001 - £50,000	95			59.06			
Value bands Sub total	£50,001 - £50,000	47	0		139.96 128.85			
Value bands Sub total	£250,001 - £250,000 £250,001 - £1,000,000	33 17	0		202.00			
Value bands Sub total	· · · · ·							
Value bands Sub total	£1,000,001 and above	3	0	666	222.00			

	KPO1(B) - TIME TAKEN TO	ISSUE A FIRST R	EPORT (AND BUI	LDING WARRANT	OR AMENDMENT	ISSUED WITHOU	T A FIRST REPOR	T)			
	CATEGORY (by building type and value of work)	Number of first reports issued	No. of first reports issued within 15 days	No. of first reports issued in more than 15 days and within 20 days	No. of first reports issued in more than 20 days and within 35 days	No. of first reports issued in more than 35 days	% within 15 days	% more than 15 days and within 20 days	% more than 20 days and within 35 days	% more than 35 days	% check (should be nearly 100%)
	0 - £10,000	61	39	21	1	0	63.93%	34.43%	1.64%	0.00%	100.00%
	£10,001 - £50,000	32	16	14	1	0	50.00%	43.75%	3.12%	0.00%	96.87%
DOMESTIC	£50,001 - £250,000	24	8	16	0	0	33.33%	66.67%	0.00%	0.00%	100.00%
	£250,001 - £1,000,000	9	2	6	1	0	22.22%	66.67%	11.11%	0.00%	100.00%
	£1,000,001 and above	0	0	0	0	0	0.00%	0.00%	0.00%	0.00%	0.00%
	0 - £10,000	15	10	5	0	0	66.67%	33.33%	0.00%	0.00%	100.00%
	£10,001 - £50,000	8	4	4	0	0	50.00%	50.00%	0.00%	0.00%	100.00%
NON-DOMESTIC	£50,001 - £250,000	8	0	7	1	0	0.00%	87.50%	12.50%	0.00%	100.00%
	£250,001 - £1,000,000	1	0	1	0	0	0.00%	100.00%	0.00%	0.00%	100.00%
	£1,000,001 and above	2	1	1	0	0	50.00%	50.00%	0.00%	0.00%	100.00%
Sub total	DOMESTIC - ALL	126	65	57	3	0	51.59%	45.24%	2.38%	0.00%	99.21%
Sub total	NON-DOMESTIC - ALL	34	15	18	1	0	44.12%	52.94%	2.94%	0.00%	100.00%
ALL CATEGORIES	Total	160	80	75	4	0	50.00%	46.88%	2.50%	0.00%	99.38%
Commentary on main reasons why there are any significant changes Provide main reasons why first report targets not met					Performance has rer	nained consistent wit	h 96.88% having a fi	rst report issued with	in 20 days in this qua	arter and and 97% qu	uarter 3. Four
Value bands Sub total	0 - £10,000	76	49	26	1	0	64.47%	34.21%	1.32%	0.00%	100.00%
Value bands Sub total	£10,001 - £50,000	40	20	18	1	0	50.00%	45.00%	2.50%	0.00%	97.50%
Value bands Sub total	£50,001 - £250,000	32	8	23	1	0	25.00%	71.88%	3.12%	0.00%	100.00%
Value bands Sub total	£250,001 - £1,000,000	10	2	7	1	0	20.00%	70.00%	10.00%	0.00%	100.00%
value ballus Sub tota	1 1220,001 21,000,000		_	,		O	20.0078	7 0.00 70	10.0070	0.0070	100.0070

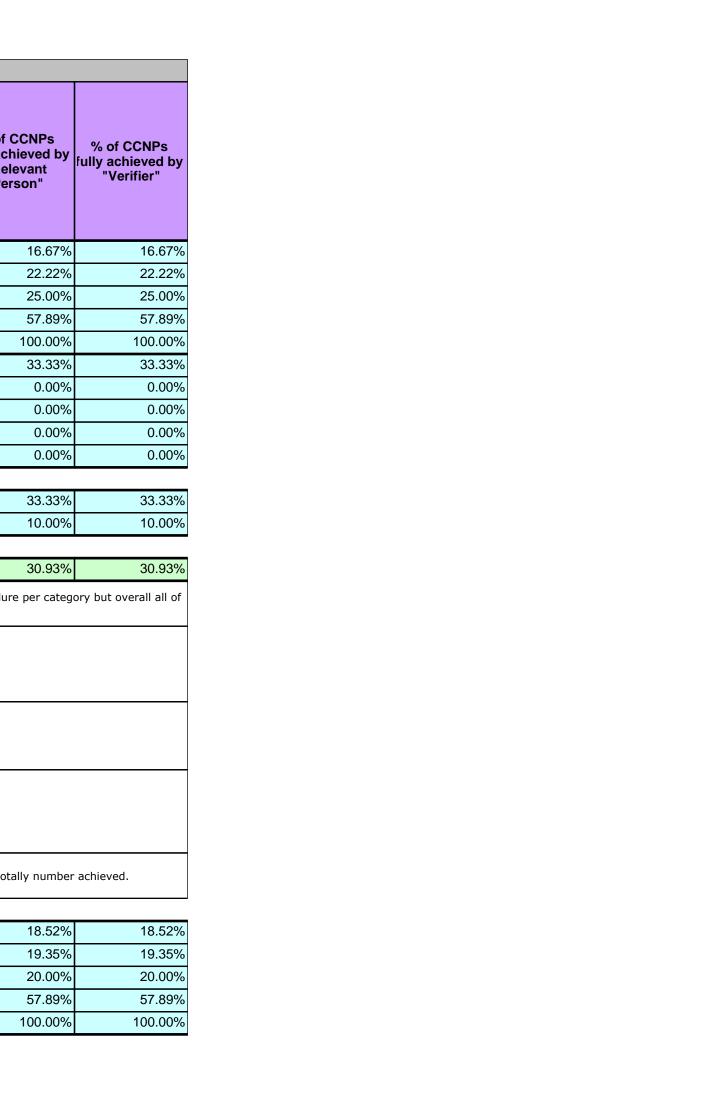
	KPO1(C) - TIME TAKEN TO	ISSUE A BUILDIN	NG WARRANT OR	AMENDMENT (FO	LLOWING A FIRS	T OR SUBSEQUE	NT REPORT) FROM	M RECEIPT OF SA	TISFACTORY INFO	ORMATION	
	CATEGORY (by building type and value of work)	Total number of BWs and amendments issued		No. of BWs and amendments issued in more than 6 days and within 10 days of receipt of satisfactory information	No. of BWs and amendments issued in more than 10 days and within 15 days of receipt of satisfactory information	No. of BWs and amendments issued in more than 15 days of receipt of satisfactory information	% within 6 days	% more than 6 days and within 10 days	% more than 10 days and within 15 days	% more than 15 days	% check (should be nearly 100%)
	0 - £10,000	44	36	8	0	0	81.82%	18.18%	0.00%	0.00%	100.00%
	£10,001 - £50,000	28	24	3	0	1	85.71%	10.71%	0.00%	3.57%	99.99%
DOMESTIC	£50,001 - £250,000	19	14	4	1	0	73.68%	21.05%	5.26%	0.00%	99.99%
	£250,001 - £1,000,000	7	6	1	0	0	85.71%	14.29%	0.00%	0.00%	100.00%
	£1,000,001 and above	1	0	1	0	0	0.00%	100.00%	0.00%	0.00%	100.00%
	0 - £10,000	5	4	1	O	0	80.00%	20.00%	0.00%	0.00%	100.00%
	£10,001 - £50,000	5	4	1	0	0	80.00%	20.00%	0.00%	0.00%	100.00%
NON-DOMESTIC	£50,001 - £250,000	7	4	3	0	0	57.14%	42.86%	0.00%	0.00%	100.00%
	£250,001 - £1,000,000	4	2	2	0	0	50.00%	50.00%	0.00%	0.00%	100.00%
	£1,000,001 and above	1	0	1	0	0	0.00%	100.00%	0.00%	0.00%	100.00%
Sub total	DOMESTIC - ALL	99	80	17	1	1	80.81%	17.17%	1.01%	1.01%	100.00%
Sub total	NON-DOMESTIC - ALL	22	14	8	0	0	63.64%	36.36%	0.00%	0.00%	100.00%
ALL CATEGORIES	Total	121	94	25	1	1	77.69%	20.66%	0.83%	0.83%	100.01%
Commentary on main reasons why there are any significant changes	Performance remains green in					and amendments incr					
Provide main reasons why targets not met	As Above.										
Value bands Sub total	0 - £10,000	49	40	9	0	0	81.63%	18.37%	0.00%	0.00%	100.00%
Value bands Sub total	£10,001 - £50,000	33	28	4	0	1	84.85%	12.12%	0.00%	3.03%	100.00%
Value bands Sub total	£50,001 - £250,000	26	18	7	1	0	69.23%	26.92%	3.85%	0.00%	100.00%
Value bands Sub total	£250,001 - £1,000,000	11	8	3	0	0	72.73%	27.27%	0.00%	0.00%	100.00%
Value bands Sub total	£1,000,001 and above	2	0	2	0	0	0.00%	100.00%	0.00%	0.00%	100.00%

Value bands Sub total £1,000,001 and above

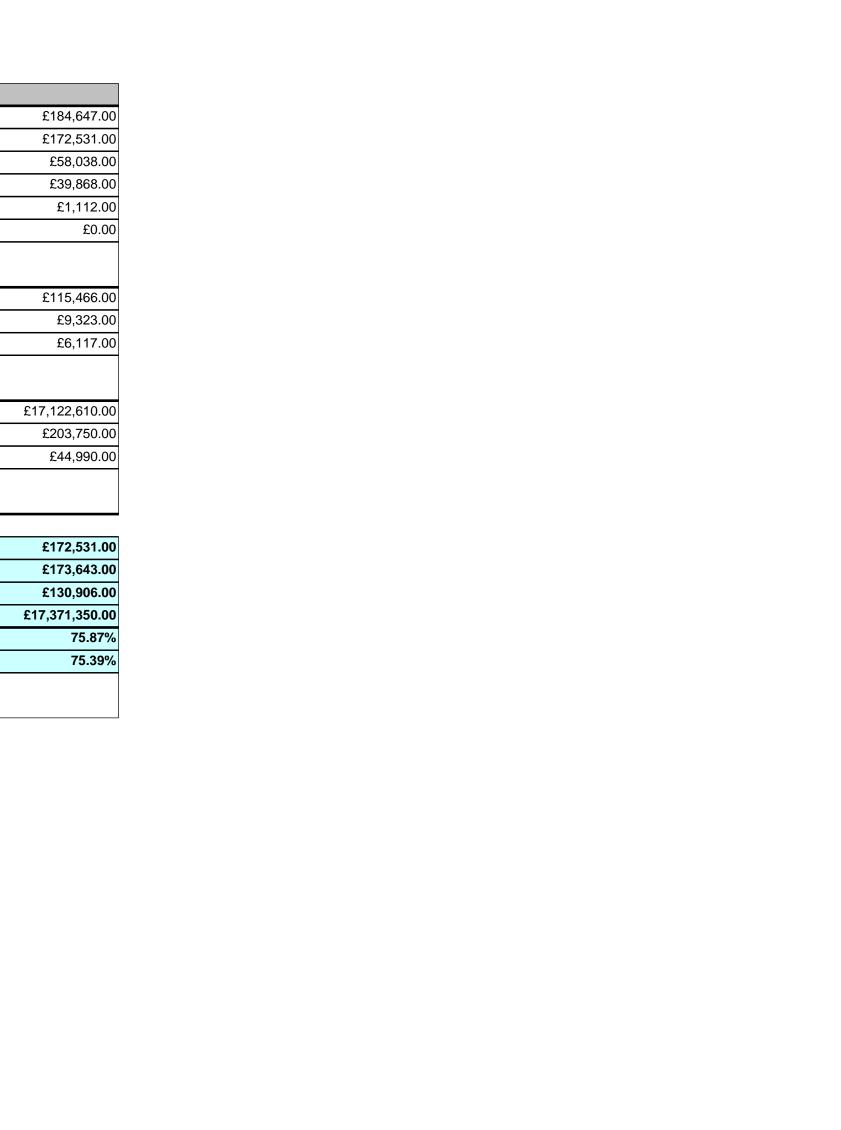
Moray Contact Details: William Clark, e-mail: william.clark@moray.gov.uk, tel. 07854685633

	KPO2 - COMPLIANCE DUR	ING CONSTRUCT	TON					
	CATEGORY (by building type and value of work)	Number of CCNPs for "accepted" completion certificates	Number of CCNPs fully achieved (by relevant person and verifier)	Number of CCNPs fully achieved by "Relevant Person"	Number of CCNPs fully achieved by "Verifier"	% of CCNPs fully achieved for "accepted" (by relevant person and verifier) completion certificates	% of CCNPs fully achieved by "Relevant Person"	% of CCNPs fully achieved by "Verifier"
	0 - £10,000	24	4	4	4	16.67%	16.67%	16.67%
	£10,001 - £50,000	27	6	6	6	22.22%	22.22%	22.22%
DOMESTIC	£50,001 - £250,000	12	3	3	3	25.00%	25.00%	25.00%
	£250,001 - £1,000,000	19	11	11	11	57.89%	57.89%	57.89%
	£1,000,001 and above	5	5	5	5	100.00%	100.00%	100.00%
	0 - £10,000	3	1	1	1	33.33%	33.33%	33.33%
	£10,001 - £50,000	4	0	0	0	0.00%		0.00%
NON-DOMESTIC	£50,001 - £250,000	3	0	0	0	0.00%	0.00%	0.00%
	£250,001 - £1,000,000	0	0	0	0	0.00%	0.00%	0.00%
	£1,000,001 and above	0	0	0	0	0.00%	0.00%	0.00%
Sub total	DOMESTIC - ALL	87	29	29	29	33.33%	33.33%	33.33%
Sub total	NON-DOMESTIC - ALL	10	1	1	1	10.00%	10.00%	10.00%
ALL CATEGORIES	Total	97	30	30	30	30.93%	30.93%	30.93%
Main reasons why CCNPs were not full achieved	The main reason CCNPs are not the failures were due to the lac			n by the relevant per	son. We are unable to	break down reason:	s for failure per categ	ory but overall all of
Verifier's view of the main reasons why CCNPs were not fully achieved by relevant person	Unknown							
Verifier's view of the main reasons why CCNPs were not fully achieved by verifier	We aim to respond to every CCNP notification received							
Verifier's view of the main aspects of technical non- compliance identifed through reasonable inquiry (prioritised)	None							
Other comments on CCNPs								
Value bands Sub total	0 - £10,000	27	5	5	5	18.52%	18.52%	18.52%
	£10,001 - £50,000	31	6			19.35%		19.35%
	£50,001 - £250,000	15		3		20.00%		20.00%
	· ·							
Value bands Sub total	£250,001 - £1,000,000	19	11	11	l 11	57.89%	57.89%	57.89%

100.00%



	KPO5 - MAINTAIN FINANCIAL GOVERNANCE			
	Total Staff Costs (£)	£184,647.00		
	Staff costs on verification (£)	£172,531.00		
Verification	Staff costs on verification - breakdown 1 - plan checking element (£)	£58,038.00		
COSTS	Staff costs on verification - breakdown 2 - inspection element (£)	£39,868.00		
	Non-staff costs on verification (£)	£1,112.00		
	Other verification investment (£)	£0.00		
	Comments on verification costs			
	Total building warrant fee income (including 'late' BW)	£115,466.00		
Verification	Total amendment to warrant fee income	£9,323.00		
FEES	Total CC where no warrant was obtained fee income	£6,117.00		
	Comments on fee income	·		
	Total value of works for BW applications (including "late" applications)	£17,122,610.00		
Verification	Total value of works for amendment to warrant applications	£203,750.00		
VALUE OF WORK	Total value of works for CC submissions where no warrant was obtained	£44,990.00		
	Comments on value of work			
Total	VERIFICATION (STAFF) COSTS (£)	£172,531.00		
Total	VERIFICATION (ALL) COSTS (£)	£173,643.00		
Total	FEE INCOME (£)	£130,906.00		
Total	VALUE OF WORK (£)	£17,371,350.00		
	% FEE INCOME / VERIFICATION (STAFF) COSTS	75.87%		
	% FEE INCOME / VERIFICATION (ALL) COSTS	75.39%		
	Other comments (e.g. significant variations between verification fee income and verification costs			




KPO3 - COMMIT TO THE BUILDING STANDARDS CUSTOMER CHARTER	
Customer Charter published on verifier website	Published prominently
Customer Charter web address on verifier website	http://www.moray.gov.uk/moray_standard/page_79280.html
Customer Charter reviewed since last reporting period	Yes
Number of cases referred to LABSS Dispute Resolution Process	
Number of cases referred to LA Complaints formal procedure	
Number of cases referred to SG Verifier Performance Reporting Service for Customers	
Number of SG Verifier Performance Reporting Service cases responded to by verifier within 5 days	


KPO4 - UNDERSTAND AND RESPOND TO THE CUSTOMER EXPERIENCE				
Satisfaction rating from the last National Customer Survey	8.8			
Details of any accredited customer service awards (for example Customer Service Excellence)	N/A			

KPO6 - COMMIT TO BUILDING STANDARDS	
eBS published on verifier website	Published prominently
eBS published weblink	http://www.moray.gov.uk/moray_standard/page_79280.html
Number of applications for building warrant or amendment submitted through SG eBS system	209
Number of completion certificates submitted through SG eBS system	165
Number of other forms submitted through SG eBS system	518
Building warrant or amendment process - plan checking done electronically	Yes
Building warrant or amendment process - building warrant or amendment issued electronically	Yes
Building warrant or amendment process - inspection done electronically	Yes
Building warrant or amendment process - completion certificate accepted electronically	Yes
Main reasons for significant changes in digital processing	

KPO7 - COMMIT TO OBJECTIVES OUTLINED IN THE ANNUAL PERFORMANCE REPORT					
Verifier Performance Report published on verifier website	Published prominently				
Verifier Performance Report published weblink	http://www.moray.gov.uk/moray standard/page 79283.html				
Verifier Performance Report reviewed since last reporting period	Yes				
Verifier Performance Report includes performance data	Includes all performance data				



OVERVIEW TOTALS OF BWs, CCs, CERTIFICA	ATION AND ENFORCEMENT	
Building Warrants		
applications	Total no. of all BW applications (including "late" applications)	13
applications	"Late" BW applications (as included above)	
applications	"Staged" BW applications (as included above)	
decisions	No. of BW approved	12
decisions	No. of BW refused	
amendments - applications	No. of amendment to BW applications	6
amendments - applications	Amendments to "staged" BW applications (as included above)	
BW amendments - decisions	No. of amendment to BW applications approved	6
BW amendments - decisions	No. of amendment to BW applications refused	
Comments		
Completion Certificates		
submissions	Total no. of CC submissions (including CCs where no BW was obtained)	22
submissions	Total no. of CC submissions where no BW was obtained (as included above)	
decisions	No. of CC accepted	13
decisions	No. of BW rejected	Ę
Comments	·	
Certification		
Design scheme (building structures)	No. of certificates of design provided	10
Design scheme (energy - domestic)	No. of certificates of design provided	
Design scheme (energy - non-domestic)	No. of certificates of design provided	
Construction scheme (electrical installations)	No. of certificates of construction provided	1
Construction scheme (drainage, heating and plumbing)	No. of certificates of construction provided	1
Comments	·	
Energy Performance Certificates (EPCs)		
Domestic	No. of copy certificates received	2
Non-domestic	No. of copy certificates received	
Comments		
Statements of Sustainability		
Domestic - Bronze	No. of copy certificates received	
Domestic - Bronze Active	No. of copy certificates received	3
Domestic - Silver	No. of copy certificates received	
Domestic - Silver Active	No. of copy certificates received	
Domestic - Gold	No. of copy certificates received	
Non-domestic - Bronze	No. of copy certificates received	
Non-domestic - Bronze Active	No. of copy certificates received	
Non-domestic - Silver	No. of copy certificates received	
Non-domestic - Silver Active	No. of copy certificates received	



Non-domestic - Gold	No. of copy certificates received	0
Comments		
Fire Safety Design Summaries		
Non-domestic	No. of summaries received	0
Comments	We are unable to provide information at this time.	
Enforcement		
Section 25 - compliance	No. of notices served	0
Section 26 - continuing requirement	No. of notices served	0
Section 27 - enforcement	No. of notices served	0
Section 28 - defective building	No. of notices served	0
Section 29 - dangerous building emergency action	How many instances LA has taken action	0
Section 30 - dangerous building	No. of notices served	0
Procurator fiscal	No. of enforcement cases referred	0
Local authority undertaking work (in default)	No. of cases where local authority have undertaken work	0
Comments	We received 11 other enforcement and dangerous building cases over the period	

	1	
0		
0		
0		
0		
0		
0		
0		
0		
0		
	ı	

£50,001 - £250,000

£250,001 - £1,000,000

£1,000,001 and above

Moray Contact Details: William Clark, e-mail: william.clark@moray.gov.uk, tel. 07854685633

33

17

128.85

202.00

222.00

25.00%

20.00%

50.00%

71.88%

70.00%

50.00%

3.12%

10.00%

0.00%

0.00%

0.00%

0.00%

69.23%

72.73%

0.00%

26.92%

27.27%

100.00%

	SUMMARY O	F KPOs																		
					KP	01					KP	02	KPO3	KPO4		KPO5		KPO6	KI	P07
CATEGORY (by building type and value of work)	Number of BWs and amendments issued (all)	Average number of days from receipt of a valid application to granting a BW or amendment	% of first reports issued within 15 days	% of first reports issued in more than 15 days and within 20 days	% of first reports issued in more than 20 days and within 35 days	% of first reports issued in more than 35 days	amendments issued within 6 days from receipt of all satisfactory	issued in more than 6 and within 10	issued in more than 10 and within 15 days from receipt of all satisfactory	days from	completion	% of CCNPs fully achieved for "accepted" completion certificates	National customer charter is published prominently on the website with version control (reviewed at least quarterly)	Overall customer satisfaction rating out of 10	Verification fee income	Verification (staff) costs	% fee income against verification (staff) costs	Details of eBuilding Standards are published prominently on the verifier's website	Annual performance report published prominently on website with version control (reviewed at least quarterly)	Annual performance report includes performance data and requirements under KPO3, 4, 5 and 6
DOMESTIC	156	107.21	51.59%	45.24%	2.38%	0.00%	80.81%	17.17%	1.01%	1.01%	87	33.33%								
NON-DOMESTIC	39	97.87	44.12%	52.94%	2.94%	0.00%	63.64%	36.36%	0.00%	0.00%	10	10.00%								
Total	195	105.34	50.00%	46.88%	2.50%	0.00%	77.69%	20.66%	0.83%	0.83%	97	30.93%	Published prominently (with review)	8.8	£130,906.00	£172,531.00	75.87%	Published prominently	Published prominently (with review)	Includes all performance data
0 - £10,000	95	59.06	64.47%	34.21%		0.00%	81.63%	18.37%			27									
£10,001 - £50,000	47	139.96	50.00%	45.00%	2.50%	0.00%	84.85%	12.12%	0.00%	3.03%	31	19.35%								

3.85%

0.00%

0.00%

0.00%

0.00%

0.00%

20.00%

57.89%

100.00%

TARGETS	1.1	1.2	3.1	3.2	4.1	5.1	6.1	6.2	7.1	7.2
	reports (for building warrants and amendments) issued within 20 days – all first reports (including BWs and amendments issued without a first report).	warrants and amendments issued within 10 days from receipt of all satisfactory	charter is published prominently on the website and incorporates version control detailing reviews (reviewed at	requests for information on a	rating of 7.5 out of 10	standards verification fee income to cover indicative	Details of eBuilding Standards are published prominenently on the verifier's website.	processes being done electronically	performance report published prominently on website with version control (reviewed at least quarterly).	Annual performance report to include performance data in line with KPOs and associated targets (annually covering previous year e.g. April 2016 – March 2017).
Local Authority										
Moray	96.88%	98.35%	Published prominently (with review)	No cases referred to BSD 'Reporting Service'	8.8	75.87%	Published prominently	4 of 4 done	Published prominently (with review)	Includes all performance data

	T
7.1	7.2 Annual
ince iblished itly on with control	performance report to include performance data in line with KPOs and associated targets (annually covering previous year e.g. April 2016 – March 2017).
shed nently eview)	Includes all performance data