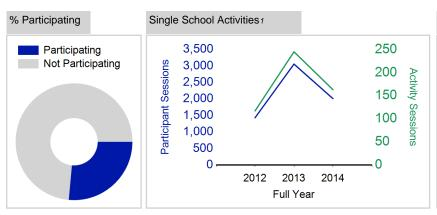
School Report: Keith Grammar School

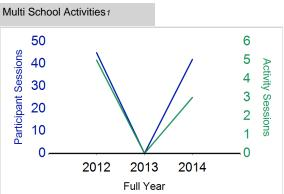
Academic Year: 2014/2015, Term(s) Full Year

Putting Sport First

sportscotland the national agency for sport

2014





2013

		_0.0	
	Full Term	Full Term	Full Term
Distinct Participants ₂	97	133	118
Total School Roll	449	462	446
% Participating	21.6%	28.8%	26.5%
School Club Links	11	8	11
Schools with at least one link	1	1	1
Clubs with at least one link	11	8	11
Single School Activities			
Activity Sessions	117	245	163
% Purely voluntary	96%	96%	91%
Activity Session Blocks	15	24	19
Avg Activity Sessions/Block3	8	10	9
Different Activities	8	9	9
Participant Sessions4	1,431	3,058	2,011
% Female	42%	56%	67%
Deliverer Sessions₅	224	400	330
% Voluntary	97.8%	97.3%	95.8%
Secondary pupil deliverer sessions	58	72	57

2012

Single School: Participant Sessions 4 by School Type Primary Secondary ASN 2014 - Full Year 1.2 1.2 3500 1 1 3000 2500 8.0 8.0 2000 0.6 0.6 1500 0.4 0.4 1000 0.2 0.2 500

0

2012

2013

Full Year

2014

2012

2013

Full Year

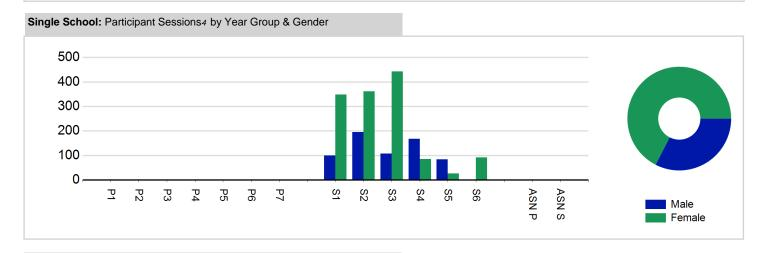
2014

2012

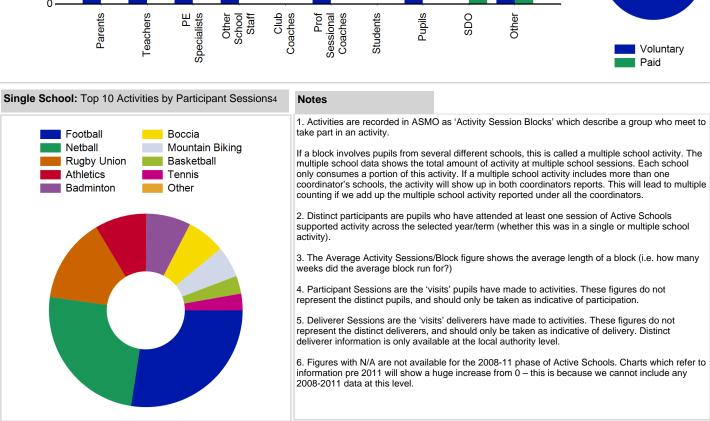
2013

Full Year

2014



Single School: Deliverer Sessions 5 by Type and Paid/Voluntary 140 120 100 80 60 40 20 PE Specialists Coaches Sessional Coaches Pupils SDO **Parents Teachers** Students Other Voluntary Paid



Deliverer Sessions₅

Secondary pupil deliverer sessions

% Voluntary

School Report: Keith Grammar School

Academic Year: 2014/2015, Term(s) Full Year

Putting Sport First			TSCOTIANO tional agency for sport	
Multi School Activities				
Activity Sessions	5	N/A	3	
% Purely voluntary	60%	N/A	N/A	
Activity Session Blocks	2	N/A	1	
Avg Activity Sessions/Block3	3	N/A	3	
Different Activities	1	N/A	1	
Participant Sessions4	45	N/A	42	
% Female	N/A	N/A	36%	

14

71.4%

N/A

N/A

N/A

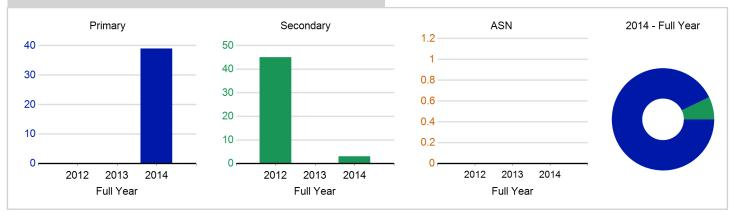
N/A

9

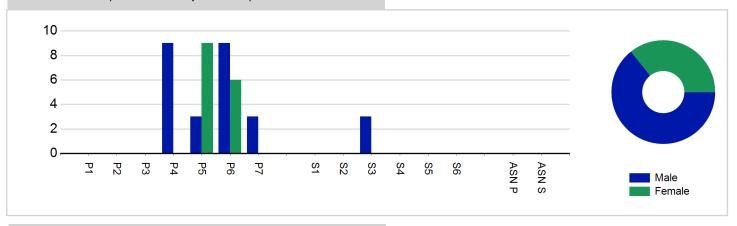
N/A

N/A

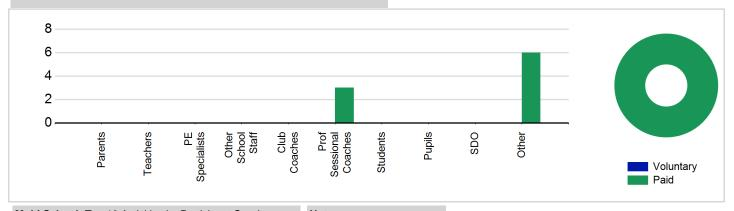
Multi School: Participant Sessions 4 by School Type



Multi School: Participant Sessions 4 by Year Group & Gender



Multi School: Deliverer Sessions 5 by Type and Paid/Voluntary



Multi School: Top 10 Activities by Participant Sessions4

Climbing Other

Notes

- 1. Activities are recorded in ASMO as 'Activity Session Blocks' which describe a group who meet to take part in an activity.
- If a block involves pupils from several different schools, this is called a multiple school activity. The multiple school data shows the total amount of activity at multiple school sessions. Each school only consumes a portion of this activity. If a multiple school activity includes more than one coordinator's schools, the activity will show up in both coordinators reports. This will lead to multiple counting if we add up the multiple school activity reported under all the coordinators.
- 2. Distinct participants are pupils who have attended at least one session of Active Schools supported activity across the selected year/term (whether this was in a single or multiple school activity).
- 3. The Average Activity Sessions/Block figure shows the average length of a block (i.e. how many weeks did the average block run for?)
- 4. Participant Sessions are the 'visits' pupils have made to activities. These figures do not represent the distinct pupils, and should only be taken as indicative of participation.
- 5. Deliverer Sessions are the 'visits' deliverers have made to activities. These figures do not represent the distinct deliverers, and should only be taken as indicative of delivery. Distinct deliverer information is only available at the local authority level.
- 6. Figures with N/A are not available for the 2008-11 phase of Active Schools. Charts which refer to information pre 2011 will show a huge increase from 0 this is because we cannot include any 2008-2011 data at this level.

School Report: Keith Grammar School

Academic Year: 2014/2015, Term(s) Full Year

Putting Sport First

sportscotland the national agency for sport

15

27

Single School Activities	1	

	Male	Female
P1	0	0
P2	0	0
P3	0	0
P4	0	0
P5	0	0
P6	0	0
P7	0	0
S1	99	349
S2	195	362
S3	108	443
S4	168	85
S5	84	26
S6	0	92
ASN P	0	0
ASN S	0	0
Total	654	1,357

Deliverer Sessions by Type		
	Paid	Voluntary
Parents	0	25
Teachers	0	122
PE Specialists	0	62
Other School Staff	0	10
Club Coaches	0	0
Prof Sessional Coaches	0	29
Students	0	0
Pupils	0	57
SDO	7	0
Other	7	11
Total	14	316
	·	·

Participant Sessions4 by Year Grou	ıp & Gender	
	Male	Female
P1	0	0
P2	0	0
P3	0	0
P4	9	0
P5	3	9
P6	9	6
P7	3	0
S1	0	0
S2	0	0
S3	3	0
S4	0	0
S5	0	0
S6	0	0
ASN P	0	0
ASN S	0	0

Multi School Activities

Deliverer Sessions by Type		
	Paid	Voluntary
Parents	0	0
Teachers	0	0
PE Specialists	0	0
Other School Staff	0	0
Club Coaches	0	0
Prof Sessional Coaches	3	0
Students	0	0
Pupils	0	0
SDO	0	0
Other	6	0
Total	9	0

Total

Please note this includes any activities which pupils from this school attended, either in single school or multiple school sessions Clubs linked during 2014/2015, Term(s) Full Year Buckie Thistle Football Club Devornvale Girls Football Club Elgin City Football Club Elgin Eagles Basketball Club Jog Scotland- & Junior Jog Scotland Keith Tennis Club Moravian Orienteering Club Moravian Orienteers Moray Mountain Bike Club Moray Rugby Football Club Speyside Climbing Centre

Activities Supported during 2014/2015, Term(s) Full Year

Athletics
Badminton
Basketball
Boccia
Climbing
Football

Mountain Biking

Rugby Union

Netball